
# EREMA filter systems for thermoplastics SW RTF®







# Melt filtration – the right system for all requirements

EREMA melt filters meet the very highest quality standards and stand out through their robustness, high degree of automation and high-performance availability. The right system with the right size and the right filtration fineness is available for all needs, depending on the field of application and the throughput range.

# Fields of application for EREMA partial area backflush filter systems

- Recycling
  - Manages peaks in contamination
  - Improves homogenisation
- > Fibre production
  - Ultra-fine filtration at moderate pressure levels
  - Dramatic increase in service life for spin pack units
- ▶ Blown film and flat film production
  - Fully automatic filtration without interrupting production
  - Effective filtering of gel-type particles

#### Pipe production

- Fully automatic filtration without interrupting production
- Reduces costs by allowing higher levels of recycled material to be used

## Repellets/Masterbatch

- High grain uniformity even during backflushing
- Improves homogenisation

# Technical benefits

- Large active overall screen surface enables the processing of both high levels of contamination and surge contaminants in the melt
- Partial area backflushing with high cleaning efficiency through backflushing of individual screens
- ➤ Two opposing screens per carrier piston for balanced pressure distribution
- **Lowest possible pressure fluctuations** during screen change and backflushing

# **Economic benefits**

- Fully automatic, efficient and reliable backflushing mechanism for maximum screen service life, long screen change intervals and reduced screening costs
- Less labour required thanks to automatic backflush control
- > High end product quality
- Low melt loss

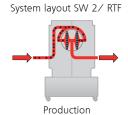
# Active total filter screen surface

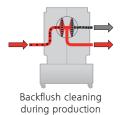
# **EREMA SW 2/ RTF**

Semi-continuous backflush filter with one carrier piston (2 screens) for lightly contaminated polymers.



1 carrier piston (2 screens)				
SW RTF	Ø screen	Active total screen area		
SW 2/104 RTF	104 mm	170 cm²		
SW 2/134 RTF	134 mm	282 cm²		
SW 2/170 RTF	170 mm	454 cm²		
SW 2/250 RTF	250 mm	982 cm²		



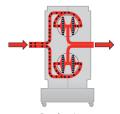


# EREMA SW 4/ RTF

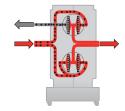
Continuous partial area backflush filter with two carrier pistons (4 screens) for medium contaminated polymers. Low pressure differences when backflushing or changing screens.



2 carrier piston (4 screens)				
SW RTF	Ø screen	Active total screen area		
SW 4/82 RTF	82 mm	211 cm <sup>2</sup>		
SW 4/104 RTF	104 mm	340 cm <sup>2</sup>		
SW 4/134 RTF	134 mm	564 cm <sup>2</sup>		
SW 4/170 RTF	170 mm	907 cm²		
SW 4/250 RTF	250 mm	1963 cm²		



System layout SW 4/ RTF



Production

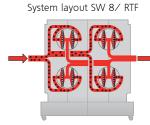
Backflush cleaning during production

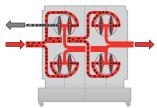
# **EREMA SW 8/RTF**

Continuous partial area backflush filter with four carrier pistons (8 screens) for heavily contaminated polymers. Very low pressure differences when backflushing or changing screens.



4 carrier piston (8 screens)			
SW RTF	Ø screen	Active total screen area	
SW 8/104 RTF	104 mm	680 cm²	
SW 8/134 RTF	134 mm	1128 cm²	
SW 8/170 RTF	170 mm	1814 cm²	
SW 8/250 RTF	250 mm	3926 cm <sup>2</sup>	





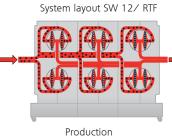
Production

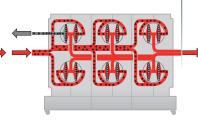
Backflush cleaning during production

EREMA SW 12/ RTF Continuous partial area backflush filter with six carrier pistons (12 screens) for heavily contaminated polymers. Extremely low pressure differences when backflushing or changing screens.



6 carrier piston (12 screens)				
SW RTF	Ø screen	Active total screen area		
SW 12/170 RTF	170 mm	2721 cm²		



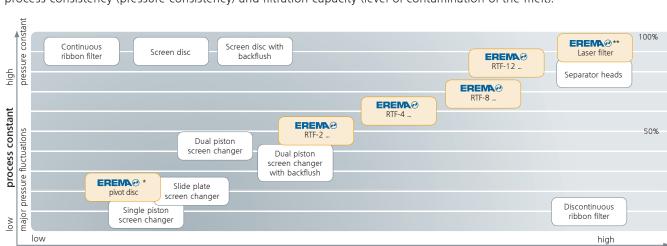


Backflush cleaning during production



# Which filter system for which application?

The diagram shows applications for different conventional filter systems with reference to the two main parameters: process consistency (pressure consistency) and filtration capacity (level of contamination of the melt).



Degree of contamination of filtrated melt

\*The **EREMA pivot disc** is suitable as safety filtration for clean polymer melts

Systems available: CL 104 (85 cm² active screen area) CL 120 (113 cm² active screen area)

(virgin/new material)



\*\*The **EREMA laser filter** is suitable for very high filtering capacity. Ideal for contaminants such as paper, wood, aluminium, copper etc.



(post consumer)

Please ask for the individual folder!

Demonstrations and test runs with your plastic material in our customer test centre are welcome by appointment.

### Choose EREMA

- > Proven and reliable technology from the global market leader
- > Constant innovations secure the lead
- First class worldwide customer service guarantees lasting reliability and fast support
- Outstanding end product quality
- > Customised individual solutions



# **Headquarters & Production Facilities**

EREMA Engineering Recycling Maschinen und Anlagen Ges.m.b.H. Unterfeldstraße 3 A-4052 Ansfelden, Austria Phone +43 732 3190-0 Fax +43 732 3190-23 erema@erema.at, www.erema.at

### Subsidiaries

EREMA NORTH AMERICA INC. 23 Old Right Road - Unit#2 Ipswich, MA 01938 / USA Phone +1 978 356-3771 Fax +1 978 356-9003 erema@erema.net www.erema.net EREMA JAPAN Co., Ltd.
8F Tobu Yokohama Second Building
Kanagawa Prefecture
2-15-1, Kita Saiwai, Nishi-Ku
220-0004 Yokohama, JAPAN
Phone +81 45 317-2801
Fax +81 45 317-2803
erema@erema-japan.com
www.erema.at

EREMA Shanghai Office Room 1009, Tomson Financial Building 710 Dong Fang Road, Pudong Shanghai China (200122) Phone +86 21 6876-6201, 6876-6204 Fax +86 21 6876-6203 erema@erema.com.cn www.erema.at

> DIN ISO 9001

Subject to technical modifications. Printed 10/2010\_E © EREMA Engineering Recycling Maschinen und Anlagen Ges.m.b.H.